









# **SNDPG-series**



#### Power factor correction module

Compact AC - DC converter, SNDPG series includes DPG series Conduction cooling (e.g. heat radiation from the aluminum base plate to the attached heat sink)

AC-DC Converter can be constituted in combination with SNDHS series and SNDBS series

#### Features

High efficiency 93% (AC100V), 96% (AC200V) Harmonic attenuator (Complies with IEC61000-3-2) Universal input voltage (AC85 - 264V) Built-in inrush current protection Enable signal (ENA)

## Safety agency approvals

UL60950-1, C-UL and EN62368-1 Complies with DEN-AN

#### 3-year warranty

# CE marking


Low Voltage Directive RoHS Directive

### UKCA marking

Electrical Equipment Safety Regulations RoHS Regulations

# SNDPG750

**SNDPG 750** 



①Series name ②Output power 750 : 750W (ACIN 200V) (3)Optional C:with Coating
R:with Remote ON/OFF
(Enable signal)

Please refer to Instruction manual 7.

\* Please note that the unit's internal components is damaged if the output is short-circuit.

MODEL	SNDPG750	
AC INPUT[V]	AC85 - 264	AC170 - 264
MAX OUTPUT WATTAGE[W] *1	500	750
DC OUTPUT VOLTAGE[V] *2	360	

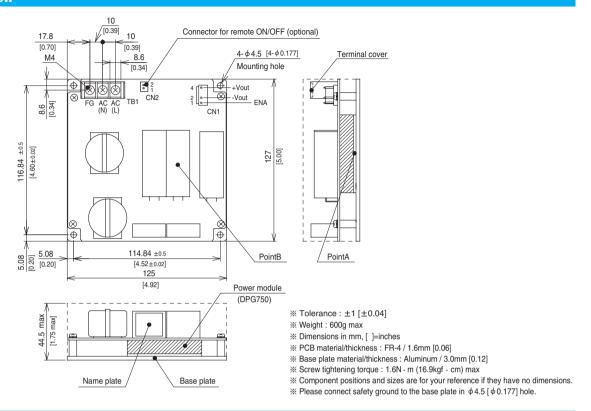
#### **SPECIFICATIONS**

	MODEL	SNDPG750	
INPUT	VOLTAGE[V]	AC85 - 264 1 φ	AC170 - 264 1 φ
	POWER FACTOR CORRECTION RANGE[V]	AC85 - 264 1 φ	
	CURRENT[A]	5.72typ (ACIN 100V)	4.24typ (ACIN 200V)
	FREQUENCY[Hz]	50/60 (47 - 63)	
	INRUSH CURRENT[A] AC100V	20/20 typ (Io=100%) (Primary inrush current / Secondary inrush current) (More than 10 sec. to re-start)	
	*3 AC200V	40/20 typ (lo=100%) (Primary inrush current / Secondary inrush current) (More than 10 sec. to re-start)	
	EFFICIENCY[%]	93typ (ACIN 100V)	96typ (ACIN 200V)
	POWER FACTOR	0.96typ (ACIN 100V)	0.93typ (ACIN 200V)
	LEAKAGE CURRENT[mA]	0.75 max (60Hz, According to IEC62368-1 and DEN-AN)	
ОИТРИТ	WATTAGE[W]	500	750
	VOLTAGE[V] *2	360	
	VOLTAGE ACCURACY *4	±2%	
PROTECTION CIRCUIT AND	OVERVOLTAGE PROTECTION[V]	DC400 - 450V The power factor corrector function stops	
	ENA *5	Enable signal, Open-correcter output	
OTHERS	OTHERS *6	Parallel operation impossible , Thermal protection	
ISOLATION	INPUT-OUTPUT, RC *9	Non isolated	
	INPUT, OUTPUT, RC-FG *9	AC2,800V 1minute Cutoff current = 10mA, DC500V, 50M $\Omega$ min (20±15 $^{\circ}$ C)	
	OUTPUT-RC *9	AC100V 1minute Cutoff current = 25mA, DC100V, 10M $\Omega$ min (20±15 $^{\circ}$ C)	
ENVIRONMENT -	OPERATING TEMP.,HUMID.AND ALTITUDE *8	-20 to +95°C (Aluminum base plate of the power module), 20 - 95%RH (Non condensing) (Refer to DERATING CURVE) 3,000m (10,000feet) max	
	STORAGE TEMP.,HUMID.AND ALTITUDE	20 to +95℃, 20 - 95%RH (Non condensing), 9,000m (30,000feet) max	
	VIBRATION	10 - 55Hz, 19.6m/s² (2G), 3minutes period, 60minutes each along X, Y and Z axis	
	IMPACT	196.1m/s² (20G), 11ms, once each along X, Y and Z axis	
SAFETY	SAFETY AGENCY APPROVALS	UL60950-1, C-UL, EN62368-1, Complies with DEN-AN	
	CONDUCTED NOISE	Complies with FCC-A, VCCI-A, CISPR22-A, EN55011-A, EN55022-A	
	HARMONIC ATTENUATOR *7	Complies with IEC61000-3-2	
OTHERS	CASE SIZE/WEIGHT	125×44.5×127mm [4.92×1.75×5.0inches] (W×H×D) / 600g max	
	COOLING METHOD	Conduction cooling (e.g. heat radiation from the aluminum base plate to the attached heat sink)	

- Refer to the instruction manual 2.
- When the input voltage is more than 240V, the output voltage becomes the value proportional to the input voltage.
- The value is primary surge. The current of input surge to a built-in noise filter (0.2ms or less) is excluded.
- The value included the output setting and the line regulation, the load regulation and the temperature regulation. However, the input voltage is less than 240V.
- Refer to the instruction manual 4.4.
- The thermal protection stops the power factor corrector function and the ENA signal.
- Please contact us about class C. Refer to the instruction manual 6.2.
- Applicable when remote control (optional) is added.

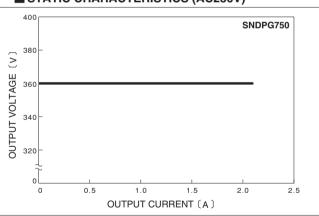


#### **External view**

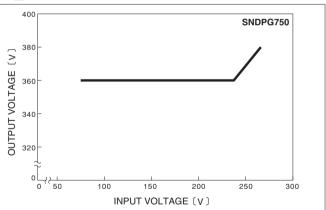


#### **Performance data**

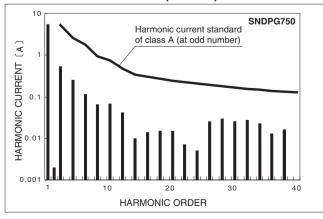
#### **■ STATIC CHARACTERISTICS (AC230V)**



# **OUTPUT VOLTAGE FOR INPUT**



#### **■ HARMONIC CURRENT (AC100V)**



#### **■ HARMONIC CURRENT (AC230V)**

